SBZ 140 Profile machining centre - 10-05-2021 - Page 1/5



SBZ 140 Profile machining centre

Profile machining centers



Description

- 4-axis profile machining centre
- Designed for economical and efficient machining of aluminium and thin-walled steel profiles
- Standard version with air-cooled router spindle (version with water-cooled router spindle available optionally)
- All operations, such as routing, drilling and tapping, are performed while the profile bar is stationary to protect the profile surfaces
- Machining with all tools at angles continuously adjustable from -90° to +90°
- Automatic clamp positioning with absolute measurement system
- The on-board tool magazine ensures that tool changing times are kept short, thereby optimizing machining cycles
- The magazine can be equipped with eight tools

SBZ 140 Profile machining centre - 10-05-2021 - Page 2/5

- Up to two rotating angle heads with two different tools are optionally available for double-bar and end machining (0° - 90° - 180° - 270°) (optional)
- Two separate working zones enable machining in shuttle operation (optional).
 There is a central laser scanner on the operator's side to protect the area for maximum safety.
- 4-axis controller
- 18.5" colour display, USB ports and network connection
- Windows operating system
- eluCam

Machining lengths

SBZ 140 - 4.2 m

- Max. machining length with profile end machining, 4,200 mm
- Max. machining length without profile end machining, 4,320 mm

SBZ 140 - 7.6 m

- Max. machining length with profile end machining, 7,600 mm
- Max. machining length without profile end machining, 7,720 mm

SBZ 140 - 9.7 m

- Max. machining length with profile end machining, 9,700 mm
- Max. machining length without profile end machining, 9,820 mm

Options

- Shuttle operation for working on two sides
- Automatic length measurement on both sides
- Clamping unit accommodates double profile machining
- Barcode scanner
- Stationary tool magazine (16x)
- On-board tool changers for angle head or saw head
- Angle routing heads
- Saw head
- Tool holders
- Collet chucks
- Collets



- Tools
- eluCad (office software package for optimised production management)

Technical data

SBZ 140

Max. machining length without profile end

machining

Max. machining length with profile end

machining

Traverse path X-axis

Traverse patri X axis

Traverse path Y-axis Traverse path Z-axis A-axis pivoting range Spindle speed

Spindle speed Spindle power output

Direction of machining

Positioning accuracy Tool holder

Tool changing

Angle head

Disc milling cutter diameter

Saw blade diameter Clamp positioning

Clamps

Software Compressed air supply

Power supply

Air consumption per minute

Total length

Depth

Height

4,320 mm, 7,720 mm, 9,820 mm

4,200 mm, 7,600 mm, 9,700 mm

4,320 mm, 7,720 mm, 9,820 mm

(additional lengths on request), Vmax. 63

m/min.

845 mm, Vmax. 60 m/min. 620 mm, Vmax. 60 m/min.

-90° 0° +90°

max. 24,000 rpm

11 kW S1

top / front / rear / (left/right)

0.1 mm/m HSK-63F

Tool changer for eight tools,

additional tool positions on request

Tool tray positions in the automatic magazine 8

max. 2 (optional)

120 mm 180 mm automatic

4 / 8 / 12 (max. 16)

eluCam > 7 bar

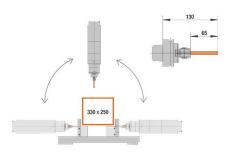
400 V, 3~, 50 Hz, 63 A

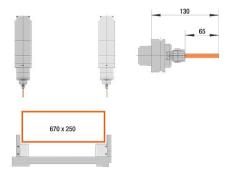
approx. 180 l/min. with spraying

approx. 7,700 mm, 11,240 mm, 13,390 mm

approx. 3,400 mm approx. 2,950 mm


Weight approx. 5,000 kg / 7,400 kg / 8,200 kg





SBZ 140 Profile machining centre

SBZ 140 Profile machining centre



SBZ 140 Profile machining centre

SBZ 140 Profile machining centre



SBZ 140 Profile machining centre

SBZ 140 Profile machining centre



SBZ 140 Profile machining centre - 10-05-2021 - Page 5/5





SBZ 140 Profile machining centre

SBZ 140 Profile machining centre